

brands you trust.



XOMOX[®] Jacketed Valves



www.cranecpe.com



Jacketed Sleeved Plug Valves

Innovative valves for critical temperature control.

Choose from a broad range of Tufline® valves specifically designed for handling temperaturesensitive fluids.

Page
3
6
8
.11
.14



Worldwide capabilities pay off for Tufline customers.

With facilities in a dozen countries around the world, Xomox has unique capabilities for global sourcing of the latest technologies, innovative materials, and the most sophisticated manufacturing techniques.

The Xomox team turns these resources into problem-solving valves for your most demanding applications.



Knowledgeable people.

The Xomox team works with you to assure optimum valve performance.

Your Xomox support team includes Sales Engineers, Authorized Distributors, Service Center Technicians, and Application Specialists.



Problem solvers.

Talk with a Xomox Sales Engineer about any aspect of your fluid handling system. You will get process-improving answers.

Your Xomox Sales Engineer has the proven products and is backed by the technical expertise to help solve your toughest fluid handling problems.



Customer focus, customer satisfaction.

Xomox strives to fully understand your unique needs, and cost-effectively fulfill your requirements.

Processors know they can depend on Xomox for trouble-free fluid control equipment and superior service.

© Copyright Xomox Corporation 1965, 2009. All rights reserved. Xomox®, Tufline®, and Matryx® are registered trademarks of Xomox Corporation. XRP™ is a trademark of Xomox Corporation.



Jacketed Sleeved Plug Valves



Tufline Jacketed Sleeved Plug Valves offer all the attributes of Standard Tufline Sleeved Plug Valves.

360° lips break up and remove adhering, scaly deposits from the outer surface of the plug as it rotates.

Tufline Sleeved Plug Valves provide superior sealing, exceptional emissions control, ease of automation, and long-term reliability . . . all at a standard valve price.

For superior in-line sealing, the locked-in PTFE sleeve completely surrounds the plug. Tight sealing is assured because of the concentrated compression of the sleeve's large circumferential sealing surface against high-pressure ribs.

Tufline Sleeved Plug Valves provide primary and secondary sealing elements to prevent leakage along the stem to the atmosphere.

These valves can be operated with simple, standard quarter-turn actuators. Because of the lubricity of the PTFE sleeve, they open and close easily, even after not being operated for greatly extended periods of time.

No. of Ports	Jacket Type	ANSI Class	Size Range	Operator	Figure Number
		150	1 - 4	Wrench	067PJ
	Partial	150	4 - 12	Enclosed Gear	067PJ-EG
	Jacket	300	1 - 4	Wrench	0367PJ
0		300	4 - 12	Enclosed Gear	0367PJ-EG
2		150	2x1x2 - 6x4x6	Wrench	067FJ
	Full	150	6x4x6 - 12x10x12	Enclosed Gear	067FJ-EG
	Jacket	300	2x1x2 - 6x4x6	Wrench	0367FJ
		300	6x4x6 - 12x10x12	Enclosed Gear	0367FJ-EG
		150	1 - 4	Wrench	037PJ
0	Partial	150	4 - 12	Enclosed Gear	037PJ-EG
3	Jacket	200	1 - 4	Wrench	0337PJ
		300	4 - 12	Enclosed Gear	0337PJ-EG

All jackets are rated at 235 psi to 400°F. Standard jacketed valve bodies are available in carbon steel or 316 stainless steel.

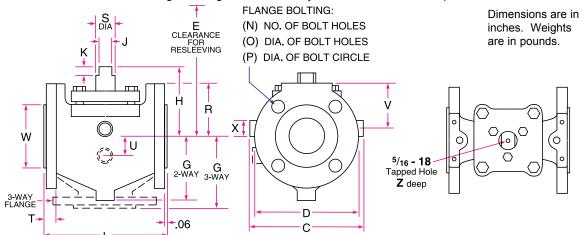
Dimensional data is on the following page.



Jacketed Sleeved Plug Valves Dimensions

For actuator mounting dimensions, other additional dimensions, and full specifications, see the Tufline Sleeved Plug Catalog #329703.

Additional information is also available at www. xomox.com. You can also contact your nearest Xomox representative.



Partial Jacket - Class 150 . . . 2-Way: Figure No. 067PJ . . . 3-Way: Figure No. 037PJ

Size	L	D	W	С	т	R	Ν	0	Р	Н	s	J	к	Е	V	X**	U 3-Way	G 2-Way	G 3-Way	Weight 2-Way	Weight 3-Way
1	5.00	4.25	2.00	4.80	.44	2.13	4	.63	3.13	2.50	.63	.438	.32	7.00	2.72	³ /8	-	3.04	3.50	8.5	11
1 ¹ / ₂	6.50	5.00	2.88	6.22	.56	2.50	4	.63	3.88	3.06	.88	.563	.44	8.00	2.66	¹ / ₂	-	3.54	4.13	16	20
2	7.00	6.00	3.63	7.00	.63	3.00	4	.75	4.75	3.56	1.13	.750	.53	9.13	3.28	¹ / ₂	-	4.01	4.50	24	30
2 ¹ / ₂ †	8.00	7.50	4.13	7.86	.75	3.75	4	.75	5.50	4.13	1.13	.750	.53	10.13	3.22	¹ / ₂	-	4.70	5.13	36	47
3	8.00	7.50	5.00	7.86	.75	3.75	4	.75	6.00	4.13	1.13	.750	.53	10.13	3.22	¹ / ₂	1.47	4.70	5.13	36	47
4	9.00	9.00	6.19	9.76	.94	4.63	8	.75	7.50	5.22	1.25	.875	.78	22.00	4.10	¹ / ₂	3.47	5.51	6.00	62	77
6	10.50	11.00	8.50	9.94	1.00	5.50	8	.88	9.50	7.35	2.00	1.389	1.00	25.00	4.35	1	4.85	6.86	7.50	105	129
8	11.50	13.50	10.63	10.58	1.13	6.75	8*	.88	11.75	9.32	2.00	1.389	1.00	28.00	3.05	1	-	8.68	9.00	190	-
10	13.00	16.00	12.75	13.99	1.19	8.00	12*	1.00	14.25	10.81	2.50	1.673	1.00	29.00	7.38	1	-	9.18	11.00	280	-
12	14.00	19.00	15.00	13.99	1.25	9.50	12*	1.00	17.00	11.81	3.00	1.968	1.00	35.00	7.77	1	-	11.27	-	380	-

Partial Jacket - Class 300 . . . 2-Way: Figure No. 0367PJ . . . 3-Way: Figure No. 0337PJ

Size	L	D	W	С	т	R	Ν	0	Р	н	S	J	к	Е	V	X**	U 3-Way	G 2-Way	G 3-Way	Weight 2-Way	Weight 3-Way
1	6.50	4.88	2.00	4.80	.69	2.44	4	.75	3.50	2.50	.63	.438	.32	7.00	3.03	³ /8	-	3.04	3.75	13	17
1 ¹ / ₂	7.50	6.13	2.88	6.22	.81	3.06	4	.88	4.50	3.06	.88	.563	.44	8.00	3.22	1/2	-	3.54	4.38	24	32
2	8.50	6.50	3.63	7.00	.88	3.25	8	.75	5.00	3.56	1.13	.750	.53	9.13	3.53	¹ / ₂	-	4.01	4.75	32	41
2 ¹ / ₂ †	11.13	8.25	4.13	7.86	1.13	4.13	8	.88	5.88	4.13	1.13	.750	.53	10.13	3.60	¹ / ₂	-	4.70	5.56	43	58
3	11.13	8.25	5.00	7.86	1.13	4.13	8	.88	6.63	4.13	1.13	.750	.53	10.13	3.60	¹ / ₂	1.47	4.70	5.56	43	58
4	12.00	10.00	6.19	9.76	1.25	5.13	8	.88	7.88	5.22	1.25	.875	.78	22.00	4.60	¹ / ₂	3.47	5.51	6.75	88	113
6	15.88	12.50	8.50	9.94	1.44	6.25	12	.88	10.63	7.35	2.00	1.389	1.00	25.00	5.10	1	4.85	6.86	8.50	175	217
8	16.50	15.00	10.63	10.58	1.63	7.50	12	1.00	13.00	9.32	2.00	1.389	1.00	28.00	3.80	1	-	8.68	-	282	-
10	18.00	17.50	12.75	13.99	1.88	8.75	16	1.13	15.25	10.81	2.50	1.673	1.00	29.00	8.13	1	-	9.18	-	415	-
12	19.75	20.50	15.00	13.99	2.00	10.25	16	1.25	17.25	11.81	3.00	1.968	1.00	35.00	8.52	1	-	11.27	-	565	-

* On the valves where the "N" dimension is asterisked,

† 2¹/₂-inch valves are machined from 3-inch castings, but the flanges are machined to 2¹/₂-inch dimensions.

the two top holes only are tapped as follows:

8-inch valves: 3/4-10UNC-2B . . . 10-inch & 12-inch valves: 7/8-9UNC-2B

X - NPT - 3 steam ports. 3-Way 1, 2, & $2\frac{1}{2}$ inch valves have only 2 steam ports.



Jacketed Sleeved Plug Valves Dimensions

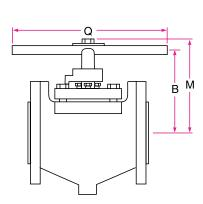
Full Jacket - Class 150 . . . 2 Way: Figure No. 067FJ

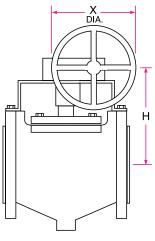
Size		L	D	w	С	т	R	Ν	0	Р	н	s	J	к	Е	V	х	G 2-Way	Weight 2-Way
2 x 1 x	2	7.00	6.00	3.63	5.92	.62	3.00	4	.75	4.75	2.50	.63	.438	.32	7.00	3.16	1/2	3.15	22
2 ¹ / ₂ x 1 ¹ / ₂ x	x 2 ¹ / ₂	7.50	7.00	4.13	6.44	.68	3.50	4	.75	5.50	3.06	.88	.563	.44	8.00	4.09	1/2	3.69	32
3 x 2 x	3	8.00	7.50	5.00	7.78	.75	3.75	4	.75	6.00	3.56	1.13	.750	.53	9.13	3.73	¹ /2	3.70	35
4 x 3 x	4	9.00	9.00	6.19	7.40	.94	4.63	8	.75	7.50	4.13	1.13	.750	.53	10.13	4.60	¹ /2	4.63	58
6 x 4 x	6	10.50	11.00	8.50	8.18	1.00	5.50	8	.88	9.50	5.22	1.25	.875	.78	22.00	5.43	1	5.77	102
8 x 6 x	8	11.50	13.50	10.63	9.56	1.13	6.75	8	.88	11.75	7.35	2.00	1.40	1.00	25.00	5.48	1	5.29	185
10 x 8 x	10	13.00	16.00	12.75	11.00	1.19	8.00	12	1.00	14.25	9.32	2.00	1.389	1.00	28.00	5.56	1	8.12	247
12 x 10 >	‹ 12	14.00	19.00	15.00	11.00	1.25	9.50	12	1.00	17.00	10.81	2.50	1.673	1.00	29.00	4.72	1	8.38	355

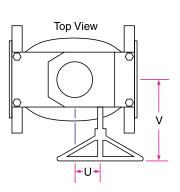
Full Jacket - Class 300 . . . 2 Way: Figure No. 0367FJ

Size	L	D	W	С	т	R	Ν	0	Ρ	н	S	J	к	Е	V	х	G 2-Way	Weight 2-Way
2 x 1 x 2	7.50	6.50	3.63	5.92	.88	3.25	8	.75	5.00	2.50	.63	.438	.32	7.00	3.41	¹ /2	3.15	30
2 ¹ / ₂ x 1 ¹ / ₂ x 2 ¹ / ₂	8.13	7.58	4.13	6.44	1.00	3.75	8	.88	5.88	3.06	.88	.563	.44	8.00	4.34	¹ / ₂	3.69	38
3 x 2 x 3	8.75	8.25	5.00	7.78	1.13	4.13	8	.88	6.63	3.56	1.13	.750	.53	9.13	4.11	¹ / ₂	3.70	42
4 x 3 x 4	9.63	10.00	6.19	7.40	1.25	5.00	8	.88	7.88	4.13	1.13	.750	.53	10.13	4.98	¹ /2	4.63	84
6 x 4 x 6	11.38	12.50	8.50	8.18	1.44	6.25	12	.88	10.63	5.22	1.25	.875	.78	22.00	6.18	1	5.77	170
8 x 6 x 8	12.50	15.00	10.63	9.56	1.63	7.50	12	1.00	13.00	7.35	2.00	1.40	1.00	25.00	6.23	1	5.29	265
10 x 8 x 10	16.50	17.50	12.75	13.50	1.88	8.75	16	1.12	15.25	9.32	2.00	1.389	1.00	28.00	5.50	1	8.94	377
12 x 10 x 12	18.00	20.50	15.00	11.50	2.00	10.25	16	1.25	17.75	10.81	2.50	1.673	1.00	29.00	5.57	1	10.25	508

Both larger and smaller sizes are available on request.







Wrench & Enclosed Gear Operator Dimensions More information.

These operator dimensions apply to fully jacketed 2-way and 3-way Valves only. Partially jacketed valve operator dimensions are the same as a non-jacketed standard valves. See Catalog #329703.

Size	В	М	Q
2 × 1 × 2	6.50	7.43	12.00
2 ¹ / ₂ ×1 ¹ / ₂ ×2 ¹ / ₂	7.12	8.05	16.00
3 × 2 × 3	7.88	9.01	24.00
4 × 3 × 4	8.44	9.50	24.00
6 × 4 × 6	9.60	10.91	36.00

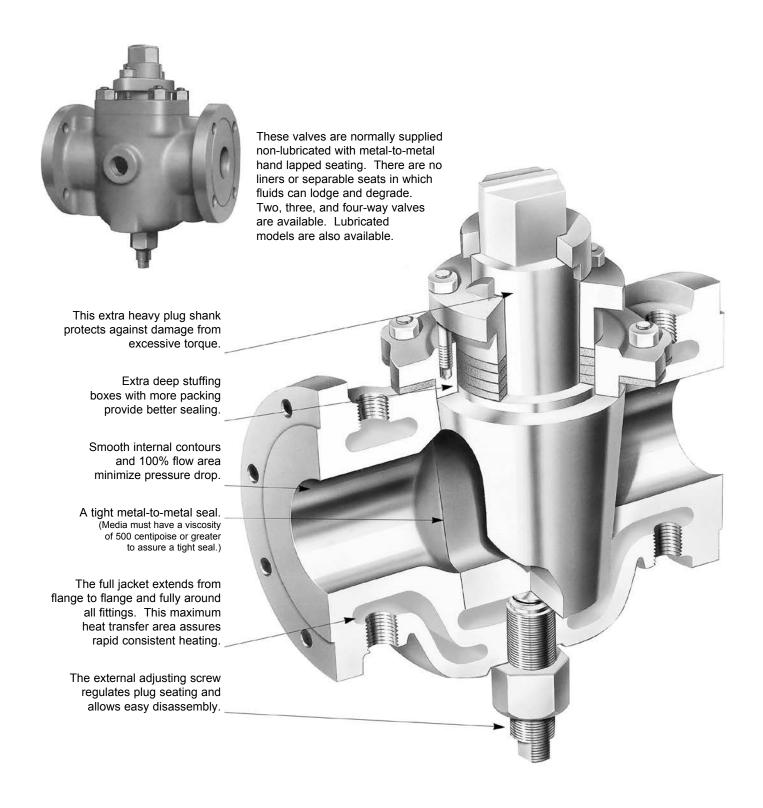
Size	Н	U	V	Х
6 × 4 × 6	8.75	2.06	8.00	12.00
8 × 6 × 8	11.50	2.62	10.38	18.00
10×8×10	13.50	2.62	10.38	18.00
12×10×12	15.25	3.53	12.31	24.00

In the Tufline Sleeved Plug Valve catalog you will find:

- Pressure-temperature ratings
- Cv factors
- · Operating torques
- Actuator mounting dimensions
- A comprehensive listing of options, body materials, plug materials,
 - sleeve materials, and operators
- Comprehensive ordering guidelines



Metal Jacketed Sleeved Plug Valves





Metal Jacketed Sleeved Plug Valves

Typical applications:

pitch sulfur resins adhesives foods molten nylon polypropylene polyesters polymers

Materials:

WCB with stainless steel trim. Other materials available upon request.

Pressure classes:

ANSI B16.34 Classes 125, 150, and 300 are standard. Other classes are available upon request.

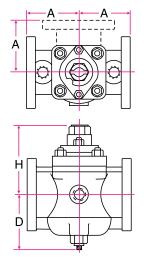
Temperature rating: Up to 650°F.

Sizes:

1-inch to 8-inches are standard. Other sizes available.

Operators:

Wrench handle to 4 inches. Geared, 6 inches and above. Air and electric actuation available.



Dimensional Data (inches)

Class 125 & 150, 2-Way Valves

Size	А	D	Н
1 x 2	4.50	4.88	5.44
1¼ x 2	4.50	4.88	5.44
1 ¹ / ₂ x 2 ¹ / ₂	5.00	5.50	6.38
2 x 3	5.50	6.12	7.25
3 x 4	6.50	8.38	9.88
4 x 6	8.00	8.88	11.50
6 x 8	9.00	11.62	13.44
8 x 10	11.00	14.62	19.19

Class 300, 2-Way Valves

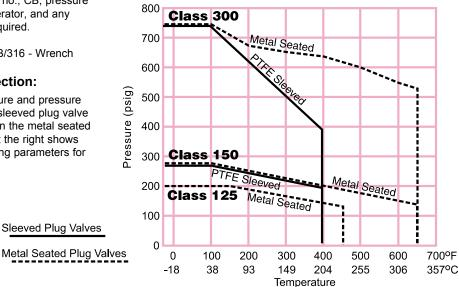
Size	А	D	Н
1 x 2	4.62	4.88	5.44
1¼ x 2	4.62	4.88	5.44
1 ¹ / ₂ x 2 ¹ / ₂	5.25	5.50	6.38
2 x 3	5.75	6.12	7.25
3 x 4	6.75	8.38	9.88
4 x 6	8.31	8.88	11.50
6 x 8	9.44	11.62	13.44
8 x 10	11.50	14.62	19.19

How to order:

Specify size, figure no., CB, pressure class, material, operator, and any special features required. Example: 2x3 - CB125 - WCB/316 - Wrench

Valve type selection:

Within its temperature and pressure limits the jacketed sleeved plug valve performs better than the metal seated valve. The chart at the right shows the general operating parameters for both valve types.





Steam Traced Butterfly Valves

Patented design.

A number of patents make this valve unique and unmatched for handling temperature sensitive fluids.

Accumulation of sulfur and similar fluids is virtually eliminated.

Triple-point protection.

The Tufline Steam Traced Valve is the only valve that provides triple-point prevention of media solidification:

- Both the shaft and bearing area are fully heated.
- The steam is channeled from the shaft, around the full perimeter of the disc, and out the bottom shaft.
- A separate steam path circulates through each side of the body assuring complete and maximum temperature control.

Integral jacket.

The Tufline integral body jacket assures more efficient and economical heating.


Because the jacket is integral there is no chance of faulty field installation of the jacket.

Conventional jacketing failure.

Add-on jackets often have air spaces (cold spots) between the jacket and the valve body. These cold spots can allow media to solidify and accumulate.

Shafts and discs are far from the heat source, so media buildup is prevalent on these surfaces.

Conventional jacketing is grossly inefficient because of poor heat transfer.





Steam Traced Butterfly Valves

Unique features in a wide range of configurations and options.

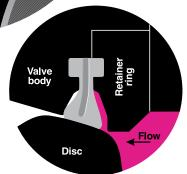
- Sizes 6 through 72 inch
- ANSI B16.34 Class 150, 150DR, 300, and 600
- Integral, full-body steam jacket
- Integral steam tracing of shafts and disc circumference
- Optional NACE trim
- Optional bearing purge
 (steam or alternate media)
- Optional sealed bearings
- Optional double-packed stems with lantern rings
- Optional live loaded packing
- Optional fire tested and hightemperature seat designs

More information.

In the Tufline High Performance Butterfly Valve Catalog you will find:

- · Pressure temperature ratings
- · Breakaway torques
- Component materials of construction
- A full selection of options
- Ordering instructions

The patented seat is axially pliant. Unlike other seats, there is no radial stretch. When the valve opens, the seat flexes axially, returning to its original compact shape. It does not "relax" into the flow path.



fire-tested and high-temperature models.

The seat is also available in

ou l

Flow

Dimensions are on the following page.

Disc

Valve bodv



Steam Traced Butterfly Valves Dimensions

2-inch through 4-inch valves are steam jacketed around the body only.

steam traced both around the body

Valves 6-inches and larger are

as well as through the shaft and

E: Diameter of flange bolt circle. F: Number of flange bolts.

G1: Flange bolt size.

G2: Flange bolt drill through

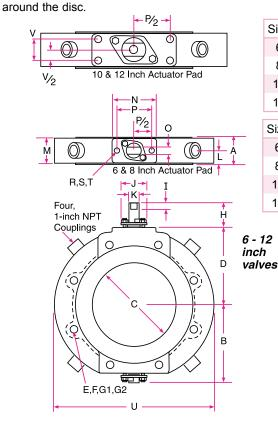
size for wafer mounting.

R: Number of actuator

mounting holes.

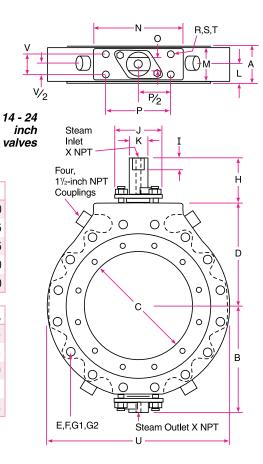
- S: Size of actuator mounting holes.
- T: Depth of actuator mounting holes.

Weights (Wt.) are in pounds.



Size	А	В	С	D	E	F	:	G1	G2	Н	Т	J	К
6	2.25	5.94	5.77	6.00	9.50) 8	;	³ ⁄4 -10	7/ ₈	3.25	1.00	1.98	.75
8	2.50	7.19	7.45	7.12	11.7	58	3	³ /4 -10	7/ ₈	3.25	1.00	2.31	1.00
10	2.81	8.78	9.27	9.00	14.2	5 12	2	⁷ / ₈ -9	1	3.50	1.00	2.43	1.25
12	3.19	9.88	11.05	10.00	17.0	0 1	2	⁷ / ₈ -9	1	3.50	1.50	3.45	1.50
						_							_
Size	L	М	Ν	0	Р	R	S	S	Г	U	V	W	't.

Size	L	Μ	Ν	0	Р	R	S	Т	U	V	Wt.
6	1.19	2.00	4.00	.56	3.13	2	¹ /2 -13	.75	12.1		52
8	1.31	2.25	4.00	.69	3.13	2	¹ /2 -13	.75	14.3		80
10	1.53	2.44	6.25	.81	5.00	4	¹ /2 -13	.88	17.2	1.50	114
12	1.77	2.62	6.25	1.00	5.00	4	¹ / ₂ -13	.88	19.8	1.50	169



С Size А В D Е F G1 G2 Н Т J Κ 3.63 12.44 13.04 12.00 18.75 12 1 - 8 1.13 3.50 1.50 3.88 1.50 14 4.00 13.31 14.68 13.25 21.25 16 1 - 8 1.13 3.50 1.50 4.00 1.75 16 4.50 13.94 1650 14.38 22.75 16 11/8-8 1.25 3.50 1.50 4.00 1.75 18 5.00 17.44 18.47 15.56 25.00 20 11/8-8 1.25 5.75 2.00 5.50 2.00 20 $6.06 \hspace{0.1cm} 19.25 \hspace{0.1cm} 22.02 \hspace{0.1cm} 17.75 \hspace{0.1cm} 29.50 \hspace{0.1cm} 20 \hspace{0.1cm} 1^{1}\!\!\!/_{4} \hspace{0.1cm} -8 \hspace{0.1cm} 1.38 \hspace{0.1cm} 5.75 \hspace{0.1cm} 2.50 \hspace{0.1cm} 6.00 \hspace{0.1cm} 2.50 \hspace{0.1cm}$ 24

Size L M* Ν 0 Ρ R S Т U** V Х Wt. 9.50 1.00 8.00 ⁵/₈ -11 Thru 23.00 1.38 1/4 - 18 235 14 1.66 2.81 4 25.00 1.38 3/8-18 16 1.83 2.81 9.50 1.12 8.00 4 5/8-11 Thru 334 18 2.00 3.00 10.00 1.12 8.00 4 ⁵/₈-11 Thru 26.50 1.38 ³/₈-18 430 2.00 29.00 2.00 1/2 -14 551 20 2.19 3.62 16.00 1.50 13.00 4 1 - 8 24 2.62 4.00 16.00 1.75 13.00 4 1 - 8 2.00 33.50 2.00 1/2 - 14 885


 M^* - For valves with carbon steel bodies, M = A.

U** - Valves with cast bodies may weigh less.

www.cranecpe.com



High Performance Butterfly Valves For Rail Tank Car Service



These bottom-mounted, bottom operated valves provide safe, reliable, and economical service in rail tank cars.

Choose from three styles:

- Fully steam traced body, shaft, and disc.....STV-6
- Steam jacketed body only.....SJV-6
- Standard non-steam traced TBFV-6

Designed specifically for tank car service.

The low profile significantly reduces skidding costs. The patented design is compact and light weight.

Operating costs are reduced because this unique design drains the tank car rapidly and totally.

A spring latch locking mechanism is built into the valve handle. This protects against accidental valve opening and automatically locks in the closed position.

Installation is fast and easy. This valve has proven itself with years of low maintenance extended service life.

Specifications.

Size
Body Carbon or stainless steel
Disc
Shaft
Seat (standard)Glass-filled PTFE
Seat (optional)
UHMWPE
Seat (fire tested)316SS/PTFE

Other sizes and materials are available upon application.

Dimensions are on the following page.

For more details about unique and patented features request the comprehensive Tufline High Performance Butterfly Valve Catalog.



High Performance Butterfly Valves For Rail Tank Car Service

Fully Steam Traced Rail Tank Car Valves . . . **STV-6**

Fully Steam Traced STV-6 Valves are designed to facilitate the handling of condensible, solidifying or highly viscous commodities such as sulfur, tar, and pitch.

These valves incorporate steam traced shafts and discs as well as integral steam heating of the valve body perimeter.

This highly efficient heating system prevents buildup on the sealing edge of the disc.

Also prevented are accumulation and solidifying in the shaft bearing area which could cause binding and high operating torques.

Steam Jacketed Rail Tank Car Valves -Body Jacketed Only ... **SJV-6**

Integral steam traced jackets facilitate handling moderately viscous commodities.

This includes commodities such as caustic soda, phthalic anhydride, heavy crude vegetable oil and heavy petroleum fuels.

These valves increase unloading efficiency of commodities shipped from warm climates to colder climates.

The SJV has only body steam tracing. There is no disc steam tracing or disc steam connections at the shaft ends.

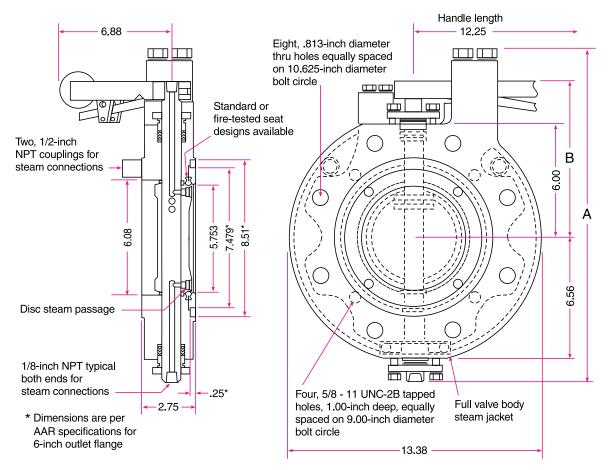
Unmatched performance.

These offer unique and patented features found in no other valve. (U.S. Patent Nos. 4,542,763 and 4,688,594.)



Differing Dimensions

	Α	В
STV	17.84	8.63
SJV	16.59	8.69

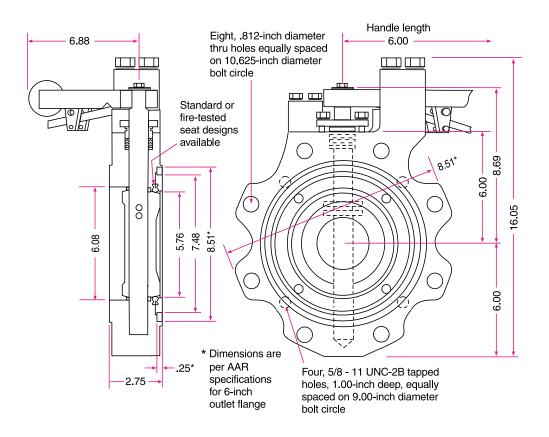


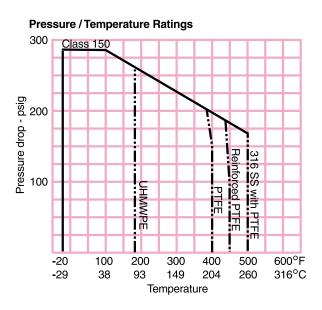
High Performance Butterfly Valves For Rail Tank Car Service

Non-Steam Traced Rail Tank

Car Valves . . . TBFV-6

For non-viscous commodities.







Steam Traced Rail Tank Car Valves How to Specify

Steam Traced Rail Tank Car Valves - How To Specify		
$\frac{5^{iz^{e}}}{6''} - \frac{5^{iy^{u^{e}}}}{5^{iy^{u^{e}}}} - \frac{5^{iy^{u^{e}}}}{2} - 5^{iy^{$	att Beatmaching Seat Actuation - T T - ST2 - N	
Size	Actuation	
6 inches	None N	
Model Figure No.	Lever L (Locking devise is standard) Gear* G	
SJV		
STV	Seat Material	
TBFV	PTFE	
	Glass filled PTFE ST2	
Body Material	316SS/PTFE FT1	
Carbon Steel 2	316SS HT1	
316SS6	Other (Specify) X	
Other (Specify) . X		
Disc Material	Packing Material	
	PTFE V-rings T	
316SS6	Graphite G	
Other (Specify) . X	PTFE Live Loaded L	
Shaft Material		
	Bearing Material	
17-4PH 7 Cond. 1075	 PTFE / 316SS T	
	316SS / TM Treated S	
Other (Specify)** X		
	* Aluminum hear maximum 300°F line temperature. Use DI above 300°F.	

** Consult factory for $\triangle P$ limitations on shaft materials other than 17-4PH.



XOMOX® Special Products Group

The Xomox Special Products Group.

The Xomox Special Products Group custom designs, manufactures, and modifies valves. Tufline Special Products valves are used in unusual, complex, or especially difficult applications. Processors find that investing in these special valves pays off with greatly extended service life, improved overall operating efficiency, and reduced maintenance requirements.



Xomox XRP[™] Actuators

The unique features of Xomox XRP Pneumatic Rack & Pinion Actuators include:

- A balanced pinion which does not require an external retaining clip to prevent the pinion from blowing out.
- Individual single point adjustment for both the CW and CCW directions.
- 98 degrees of total travel on the most popular sizes.
- Vertically aligned air passages allow increased air flow minimizing cycle time.



Matryx[®] Vane Actuators

Matryx Vane Actuators provide reliable and efficient remote control of any type of rotary operation. They are used for ball, plug, and butterfly valves as well as other mechanisms such as dampers, switches, and safety devices. They are available up to 30,000 in-lbs of torque.



Xomox Limit Switches

A wide variety of switching options and other automation accessories are available.





Xomox Automation & Service Centers are located throughout the United States. They provide:

- Automated valve packages
- Valve modifications
- Valve repair
- Application assistance
- On-site inventories of valves, actuators, and accessories assure fast turn-around.
- A new-valve factory warranty backs every automated, modified, and repaired valve.



Xomox Sizing Program will help you design a more efficient and economical processing system and assure proper actuator size selection.

Crane ChemPharma & Energy CRANE Energy Global Headquarters 4526 Research Forest Drive, Suite 400 The Woodlands, Texas 77381 U.S.A. Tel.: (1) 936-271-6500 Fax.: (1) 936-271-6510 www.cranecpe.com







Crane Co., and its subsidiaries cannot accept responsibility for possible errors in catalogues, brochures, other printed materials, and website information. Crane Co. reserves the right to alter its products without notice, including products already on order provided that such alteration can be made without changes being necessary in specifications already agreed. All trademarks in this material are property of the Crane Co. or its subsidiaries. The Crane and Crane brands logotype, in alphabetical order, (ALOYCO[®], CENTER LINE[®], COMPAC-NOZ[®], CRANE[®], DEPA[®], DUO-CHEK[®], ELRO[®], FLOWSEAL[®], JENKINS[®], KROMBACH[®], NOZ-CHEK[®], PACIFIC VALVES[®], RESISTOFLEX[®], REVO[®], SAUNDERS[®], STOCKHAM[®], TRIANGLE[®], UNI-CHEK[®], WTA[®], and XOMOX[®]) are registered trademarks of Crane Co. All rights reserved.

© Crane ChemPharma & Energy